

MORNING MANTRA





BEARS

WHAT'S FALLI



Daily Derivatives & Market Report

Nov 30,2021

MARKET COMMENTARY



Indian equity benchmarks ended the extremely volatile day of trade in red terrain on Tuesday as traders remained on sidelines ahead of GDP numbers for the July-September quarter to be released later today. India is expected to report strong growth as the economy bounces back from the pandemic lows. Markets started the session on an optimistic note as traders took encouragement with Minister of State for Finance Pankaj Chaudhary's statement the net direct tax collection grew nearly 68 per cent during April 1 to November 23 to more than Rs 6.92 lakh crore. Some support also came in as India Ratings expects the economy to grow 8.3 per cent in Q2 and close the year with 9.4 per cent in FY'22.

However, markets witnessed sharp fall from high points of the day amid report that seven people arrived from South Africa in Maharashtra's Thane city adjoining Mumbai since November 14 and all of them were tested in the wake of concerns over the new potentially more transmissible 'Omicron' variant of the coronavirus. Sentiments also dampened after drugmaker Moderna's CEO set off fresh alarm bells in financial markets on Tuesday after he warned that COVID-19 vaccines were unlikely to be as effective against the Omicron variant as they have been against the Delta version. Some cautiousness also crept in as Moody's Analytics said the Omicron variant of COVID-19

adds new uncertainties to the global economic outlook but much will depend on its speed of transmission, hospitalisation and death rates, and also the effectiveness of vaccines.

Back home, the government has informed that scheduled commercial banks have written off bad loans amounting to Rs 46,382 crore during the first six months of 2021-22 (H1FY22). As per the RBI guidelines and policy approved by bank boards, nonperforming loans, including, inter-alia, those in respect of which full provisioning has been made on completion of four years, are removed from the balance sheet of the bank concerned by way of the write-off. Meanwhile, aviation industry stocks remained in focus as the government said investments worth Rs 91,000 crore will be made for developing existing and new airports in different parts of the country, as several measures are being taken to boost the civil aviation sector.

MARKET SELFIE



MARKET SUMMARY

Domestic Indices	Close	Points	% Change
SENSEX	57064.97	-195.71	-0.34
NIFTY	16983.20	-70.75	-0.41
MIDCAP	24687.60	71.81	0.29
SMLCAP	27937.31	398.38	1.45
BSEFMC	13689.37	47.39	0.35
AUTO	23989.17	-204.72	-0.85
POWER	3456.56	-11.46	-0.33
REALTY	3799.90	25.96	0.69
BSE IT	34382.15	322.48	0.95
BANKEX	40779.11	-350.15	-0.85
OIL GAS	17502.48	-12.71	-0.07
METAL	18217.79	-436.59	-2.34
INDIA VIX	21.17	0.34	1.63
			1.00

ADVANCE - DECLINE

Index	Advance	Decline	Unchanged
NSE	1165	896	79

BSE	1768	1474	160

MARKET TURNOVER (₹ in Crs)

Segment	Current	Previous	Net %
BSE CASH	4498	5605	(20)
NSE CASH	116618	70113	66
NSE F&O	8109836	5606596	45

KEY INDICES RATIOS

INDEX	P/E	P/B	Dividend Yield
NIFTY	23.43	4.25	1.19
SENSEX	26.75	3.49	0.99

KEY NUMBERS TRACKER



FII – DII ACTIVITY IN CASH SEGMENT (₹ in Crs)

FII-DII*	Buy	Sell	Net
DII	11199	5849	5350
FII	42957	48402	(5445)

Note: FPI & DII Figures are provisional

FII ACTIVITY IN DERIVATIVES SEGMENT (₹ in Crs)

FII	Buy	Sell	Net
Index Futures	7852.16	6262.68	1589
Index Options	610312.84	610648.50	(336)
Stock Futures	25500.23	22152.14	3348
Stock Options	12755.59	12672.36	83

PUT-CALL RATION	0
------------------------	---

Index	Current	Previous
NIFTY	0.89	0.84
BANK NIFTY	0.62	0.67

DOLLAR INDEX

Dollar Index	Current	Previous	% Change
DXY	96.26	-0.08	-0.08
10-YEARS G-SEC YIELD			
Country	Current	Previous	% Change
INDIA	6.328	6.335	-0.11
USA	1.443	1.529	-5.65

KEY COMMODITIES TRACKER (in \$)

Commodity	Current	Change Points	% Change
Gold	1773.87	-12.73	-0.70
Silver	22.77	-0.16	-0.70
Crude-Oil	66.08	-3.95	-5.65
Brent-Crude	70.59	-2.85	-3.88

CURRENCY FUTURES & INDEX TRENDS TRACKER



CURRENCY FUTURES

Expiry	Close	Change Points	% Change		
29 Dec -21 USD-INR	75.37	0.07	0.09		
29 Dec -21 EUR-INR	85.64	0.56	0.65		
29 Dec -21 GBP-INR	100.60	0.00	0.00		
29 Dec -21 JPY- INR	66.75	0.36	0.54		

INDICES – SUPPORT-RESISTANCE-PIVOT LEVELS

Index	Close	S2	S 1	Pivot	R1	R2
NIFTY	16983	16687	16835	17080	17228	17473
SENSEX	57065	56056	56560	57372	57877	58688
NIFTY FUTURES	17037	16781	16909	17128	17256	17475
BANK NIFTY	35695	34751	35223	35999	36471	37246
CNX IT	35044	34470	34757	35206	35492	35941
CNX MIDCAP	29651	29144	29397	29817	30070	30489
CNX SMALLCAP	10661	10379	10520	10633	10774	10887
INDIA VIX	21.17	17.49	19.33	20.65	22.49	23.81

INDEX TREND ANALYSIS

Index	Daily	Weekly	Monthly
NIFTY	Sell	Neutral	Buy
SENSEX	Sell	Neutral	Buy
NIFTY FUTURES	Sell	Neutral	Buy
BANK NIFTY	Sell	Neutral	Neutral
CNX IT	Sell	Neutral	Buy
CNX MIDCAP	Sell	Neutral	Buy
CNX SMALLCAP	Sell	Neutral	Buy
INDIA VIX	Buy	Buy	Neutral

SECURITIES BAN IN F&O TRADES FOR 01-12-2021

IBULHSGFIN



NIFTY

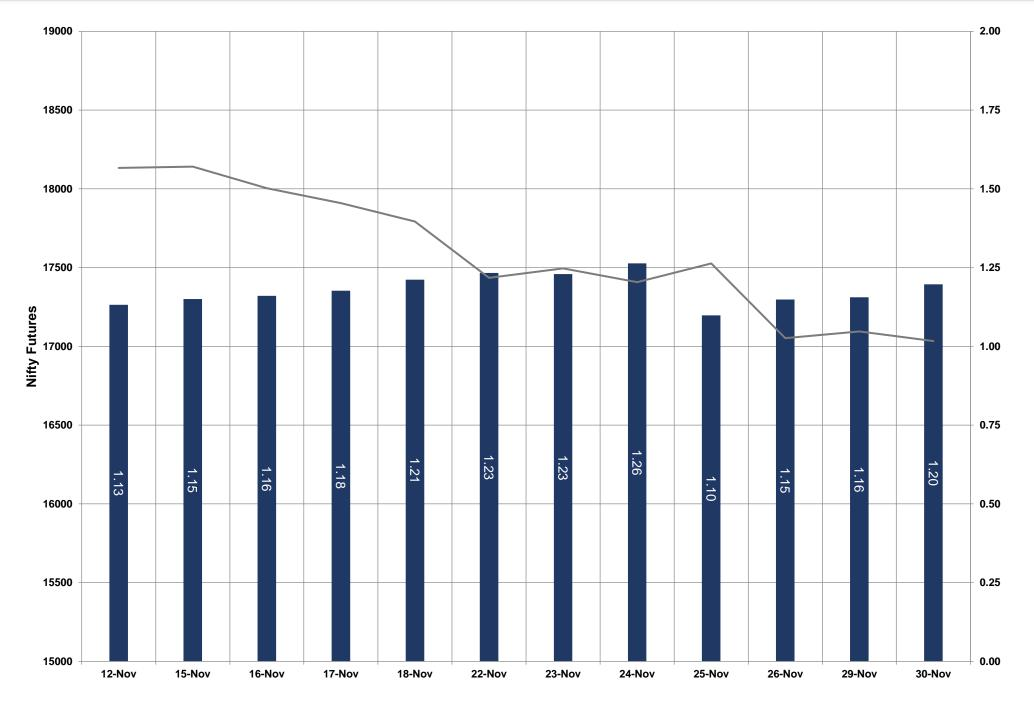




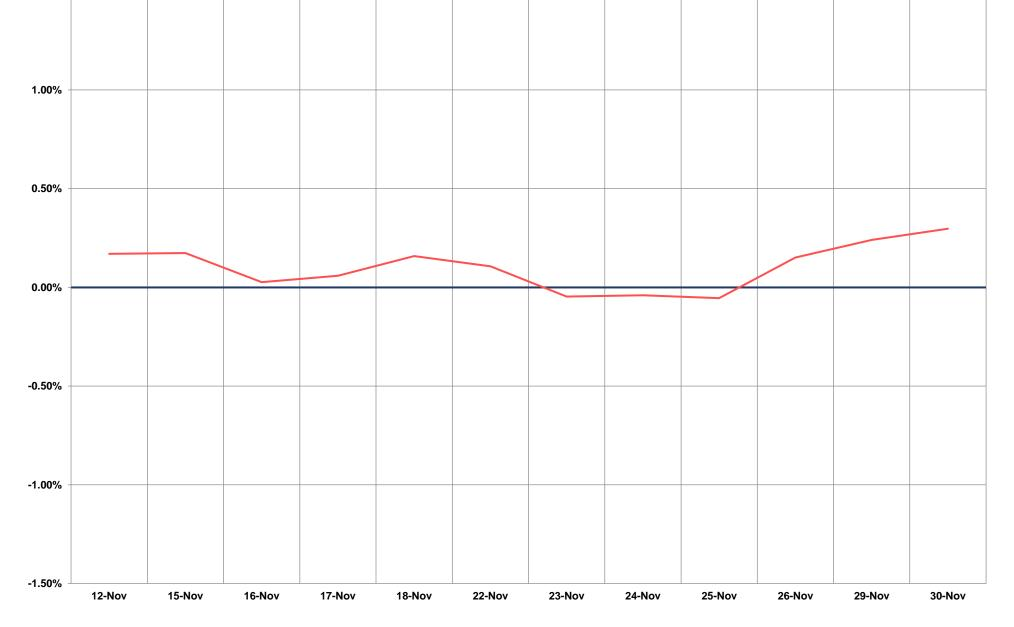
- Nifty Cash = 16,983.20 (-0.41)
- Resistance levels = 17,110 and 17,280
- Support levels = 16,880 and 16,770



NIFTY FUTURES

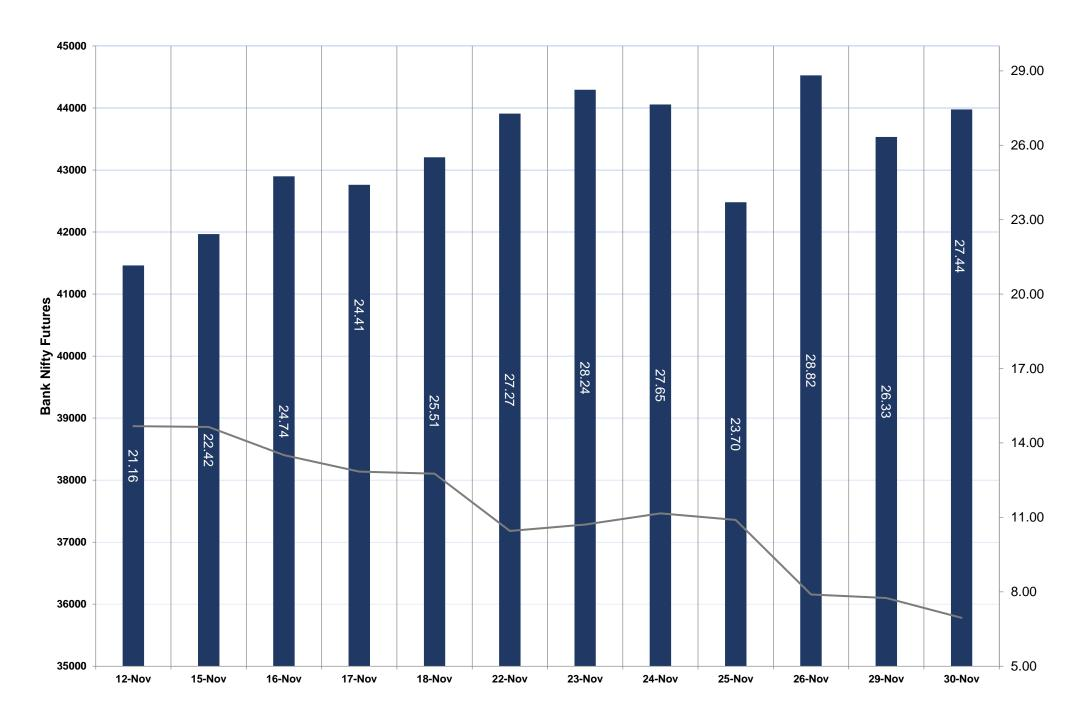


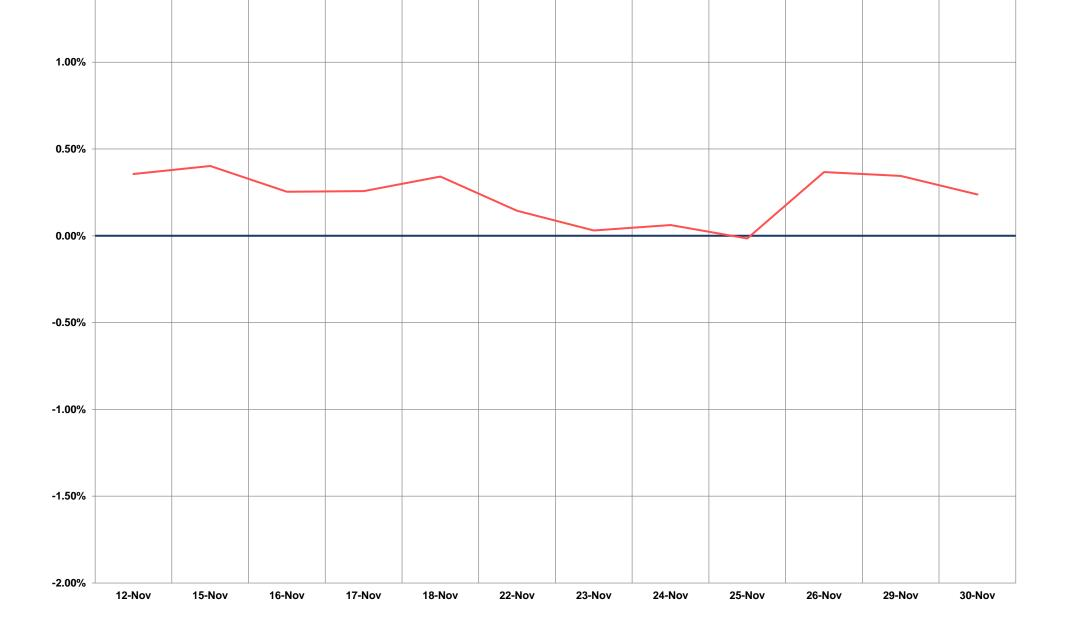
Open Interest (in crore units)





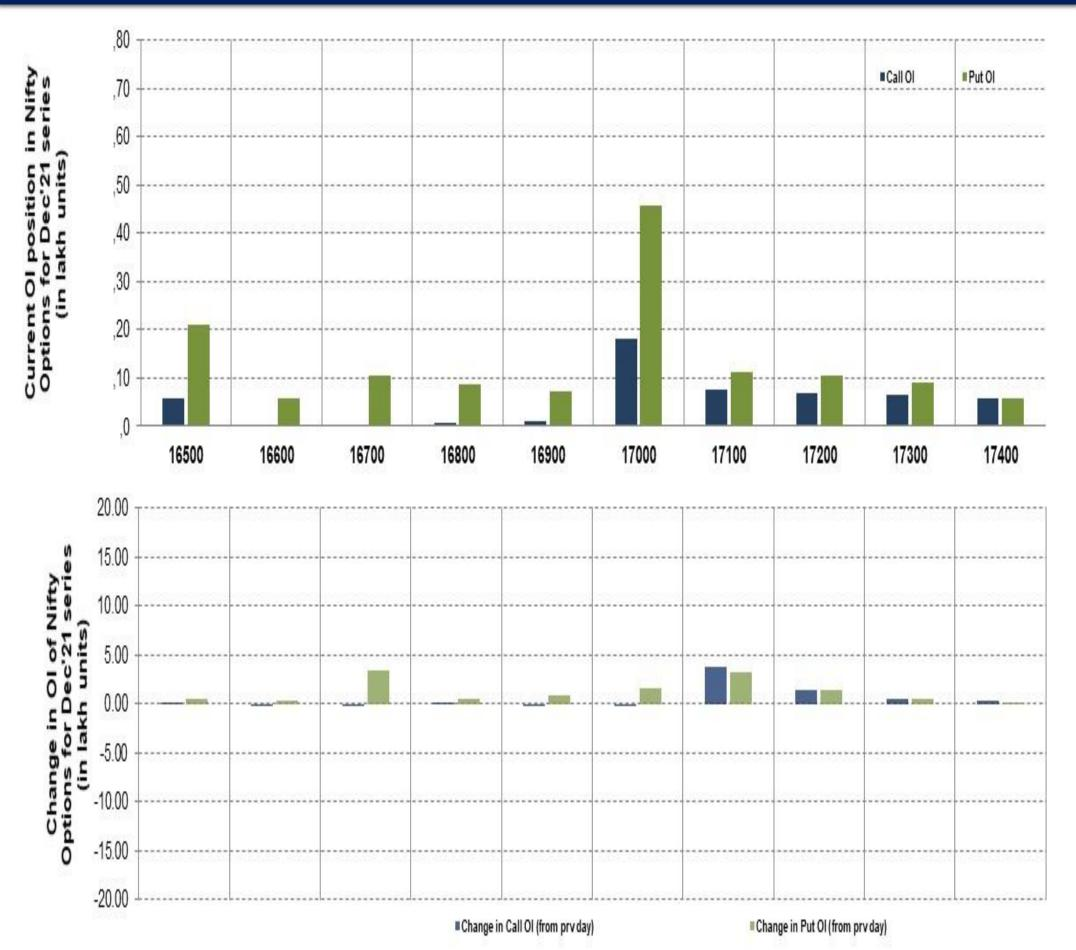
BANK NIFTY FUTURES







NIFTY OPTIONS



- Most Active Nifty Call with a reduction of 0.03 million in Open Interests is Strike Price of 17,000
- Most Active Nifty Put with an addition of 0.15 millions in Open Interests is Strike Price of 17,000
- Maximum Open Interest an outstanding was 1.80 millions for Calls at Strike Price of 17,000
- Maximum Open Interest an outstanding was 4.60 millions for Puts at Strike Price of 17,000

Disclaimer



The Information provided by SMS or in newsletter or in any document has been prepared by Shah Investor's Home Ltd (SIHL). The Information provided by SMS or in newsletter does not constitute an offer or solicitation for the purchase or sale of any financial instrument or as an official confirmation of any transaction. The information contained herein is from publicly available data or other sources believed to be reliable, but we do not represent that it is accurate or complete and it should not be relied on as such. SIHL or any of its affiliates/ group companies shall not be in any way responsible for any loss or damage that may arise to any person from any error in the information contained in this report or SMS. This Information provided by SMS, reports or in newsletter is provided for assistance only and is not intended to be and must not alone be taken as the basis for an investment decision. The user assumes the entire risk of any use made of this information. Each recipient of this Information provided by SMS, report or in newsletter should make such investigation as it deems necessary to arrive at an independent evaluation of an investment in the securities of companies referred to in this information provided by SMS, report or in newsletter (including the merits and risks involved), and should consult his own advisors to determine the merits and risks of such investment. The investment discussed or views expressed may not be suitable for all investors. This information is strictly confidential and is being furnished to you solely for your information.

The information should not be reproduced or redistributed or passed on directly or indirectly in any form to any other person or published, copied, in whole or in part, for any purpose. The information provided by report or SMS is not directed or intended for distribution to, or use by, any person or entity who is a citizen or resident of or located in any locality, state, country or other jurisdiction, where such distribution, publication, availability or use would be contrary to law, regulation or which would subject SIHL and affiliates/ group companies to any registration or licensing requirements within such jurisdiction. The distribution of this Information provided by SMS or in newsletter in certain jurisdictions may be restricted by law, and persons in whose possession this Information provided by SMS or in newsletter comes, should inform themselves about and observe, any such restrictions. The information given or Information provided by SMS, report or in newsletter is as of the date of the issue date of report or the date on which SMS provided and there can be no assurance that future results or events will be consistent with this information. This information is subject to change without any prior notice. SIHL reserves the right to make modifications and alterations to this statement as may be required from time to time. However, SIHL is under no obligation to update or keep the information current.

Nevertheless, SIHL is committed to providing independent and transparent recommendation to its client and would be happy to provide any information in response to specific client queries. Neither SIHL nor any of its affiliates, group companies, directors, employees, agents or representatives shall be liable for any damages whether direct, indirect, special or consequential including lost revenue or lost profits that may arise from or in connection with the use of the information. Past performance is not necessarily a guide to future performance. The disclosures of interest statements incorporated in the Information provided by SMS, report or in newsletter are provided solely to enhance the transparency and should not be treated as endorsement of the views expressed in the report. The analyst for this report certifies that all of the views expressed in this report accurately reflect his or her personal views about the subject company or companies and its or their securities, and no part of his or her compensation was, is or will be, directly or indirectly related to specific recommendations or views expressed in this report.